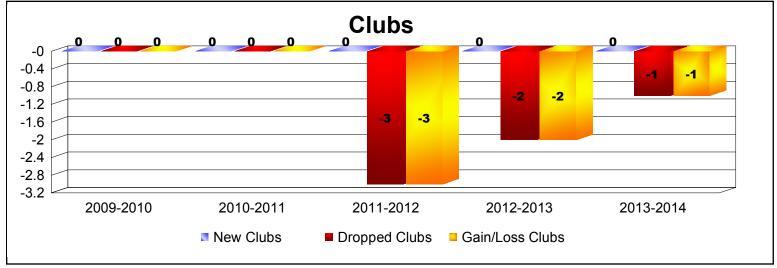
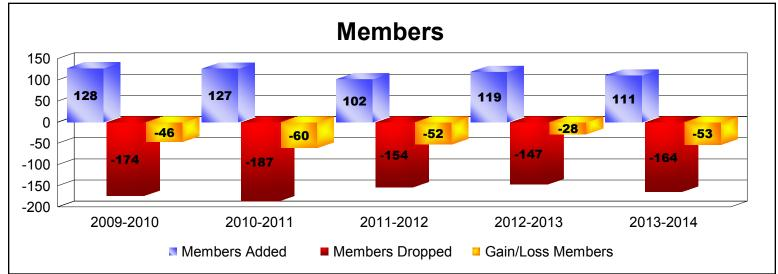
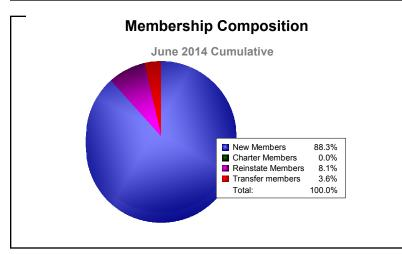
District 11 B2

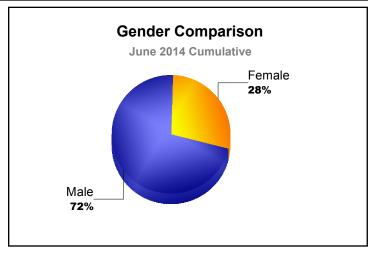
As of June 2014 Cumulative

Year	New Clubs	Dropped Clubs	Gain/ Loss Clubs	New Members	Charter Members	Reinstate Members	Transfer Members	Total Member Added	Total Members Dropped	Gain/ Loss Members
2009-2010	0	0	0	110	0	11	7	128	-174	-46
2010-2011	0	0	0	118	0	2	7	127	-187	-60
2011-2012	0	-3	-3	82	0	12	8	102	-154	-52
2012-2013	0	-2	-2	107	0	6	6	119	-147	-28
2013-2014	0	-1	-1	98	0	9	4	111	-164	-53
Average	0	-1	-1	103	0	8	6	117	-165	-48









MBR0065 Page 1 of 1 9/2/2014 12:28:27PM